

Version history

V0.1 draft	[06/24/2014]	[Carrie Wang]	Add call length in call log so that users can see how many call minutes have been spent on each call.
V0.2	[07/17/2014]	[Carrie Wang]	Relayout the call info page. Remove some irrelevant functions in the call page to differentiate the page with the "real" Contact details page. Remove the call type icons on call info page Separate calls dialed from the same contact but different numbers into different call logs.

User stories / references

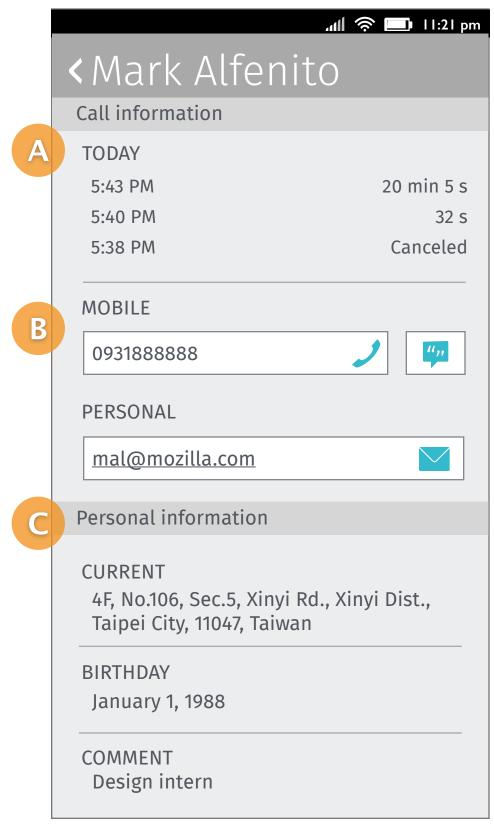
Bug 877971

https://bugzilla.mozilla.org/show_bug.cgi?id=877971

View details

Call info & Personal info view

Call info & Personal info of the existing contact



This page is triggered from call log.

There will be a Call information section which displays Time stamp, Call types and Call duration of that call.

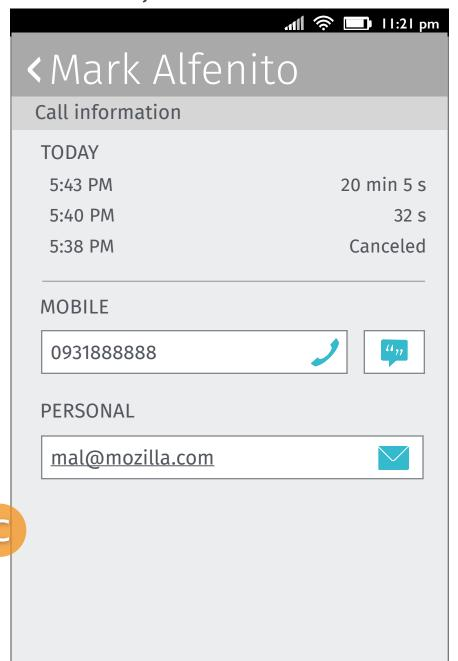
we adopt "min" and "s" as the abbreviation of "minutes" and "seconds" to display the call length.

If the call is canceled, it shows "Canceled" as Call duration, and if it's a missed call it shows "Missed".

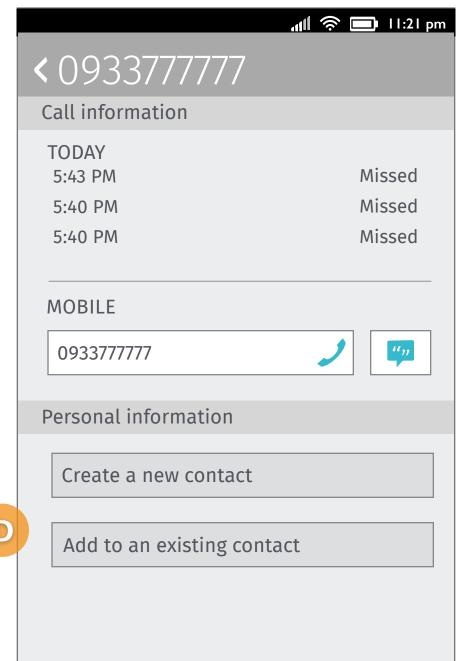
We don't really restrict the number of the call logs displayed on this page. If there are more than one page, users can scroll to view all of them.

- The call and message buttons are displayed underneath the call info. If user has set email in Contacts APP, it will display in this area.
- The Personal information section displays Address, Date and Comment if user has set (at least one of) them in the Contacts APP.

Call info of the existing contact (no Address, Date and Comment set)



If user didn't set any Address/ Date/ Comment in the Contact details, there will be no Personal information section on this page Call info & Personal info of the unknown numbers



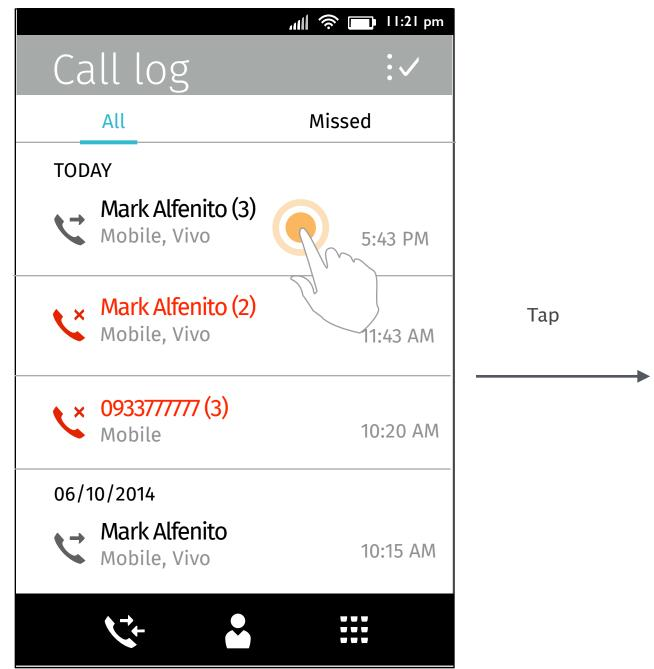
If it's an unknown number, it will show call button (with numbers on it), message button. In addition, there will be "Create a new contact" and "Add to an existing contact" buttons at Personal information section.

FirefoxOS Last Modified: 2014/7/18

Interaction

Tap to call and Long-tap for more options (existing contact)

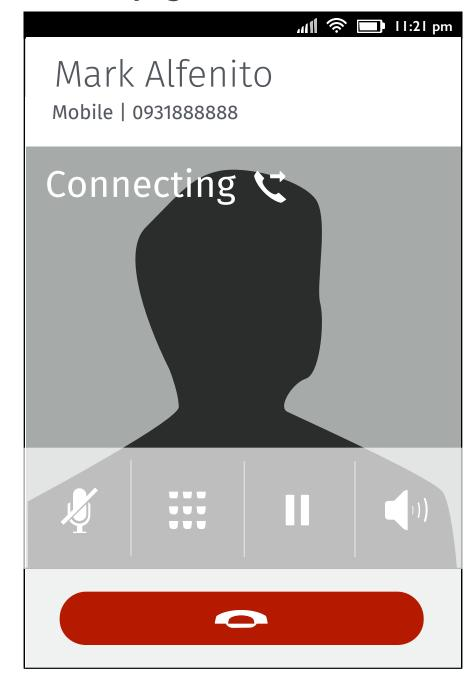
1. [Call log]



The user taps a call log to Screen 2.

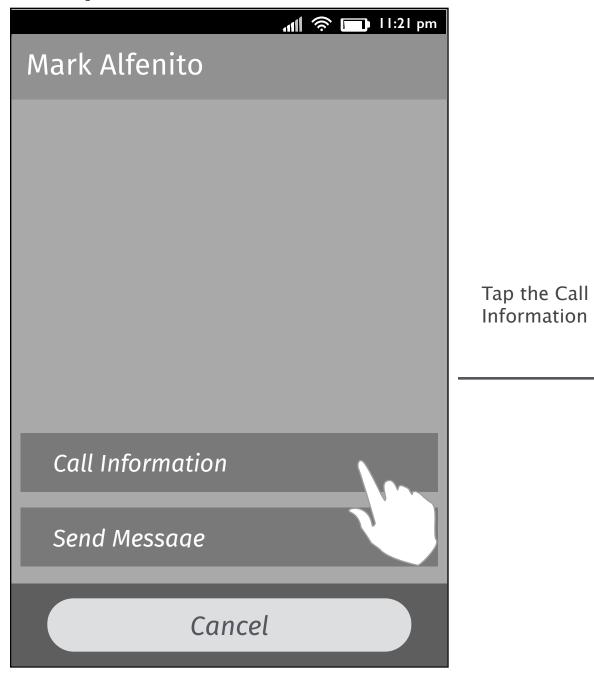
The user long-taps a call log to Screen 3.

2. [Call page]



The call is dialing out.

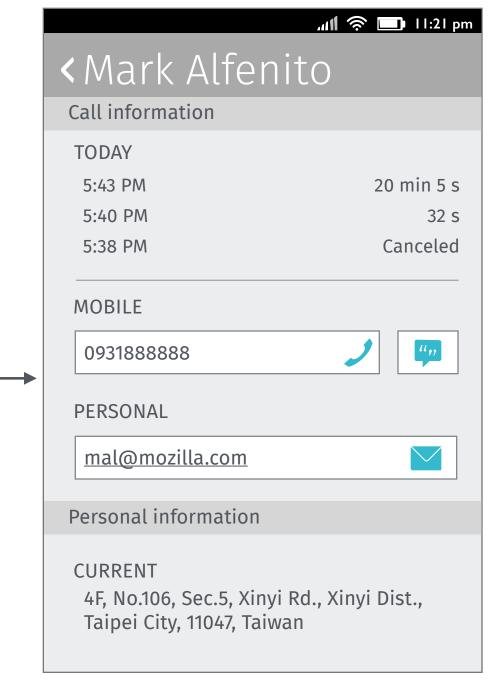
3. [Expanded menu]



The object menu pops up with two options "send message" and "call information" displayed.

Tap "Send Message", the user will be directed to Messages APP with numbers prepopulated.

3-1. [Call info & Contact details]



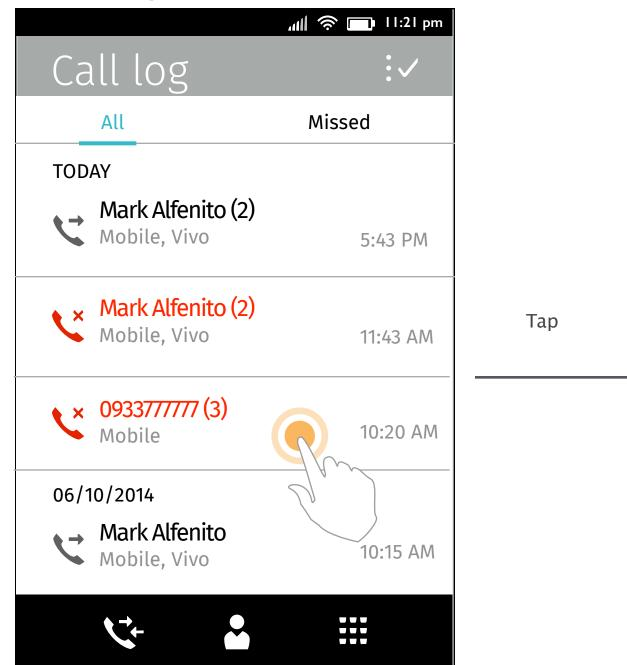
The page slides in with displaying call info and the contact details.

Long-tap

FirefoxOS Last Modified: 2014/7/18

Tap to call and Long-tap for more options (unknown numbers)

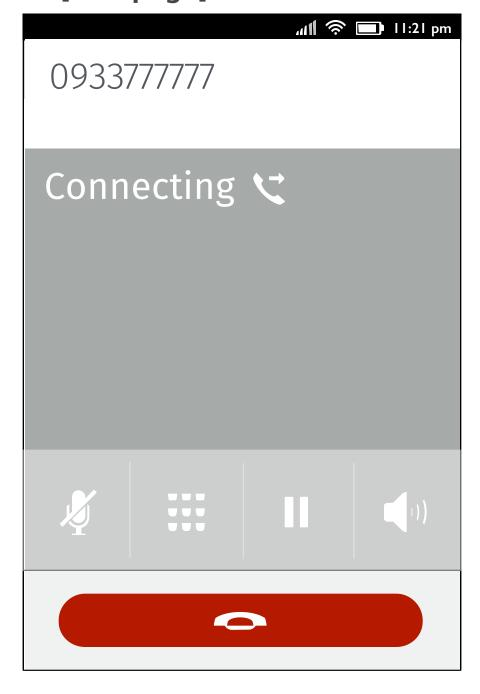
1. [Call log]



The user taps a call log to Screen 2.

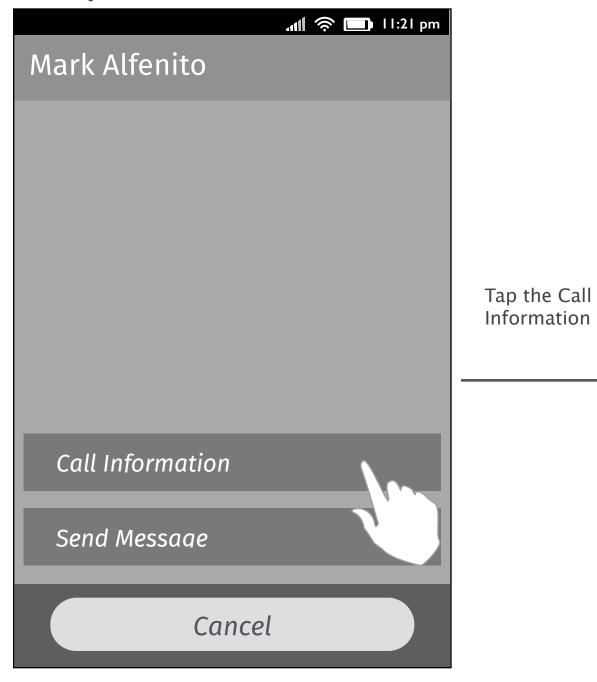
The user long-taps a call log to Screen 3.

2. [Call page]



The call is dialing out.

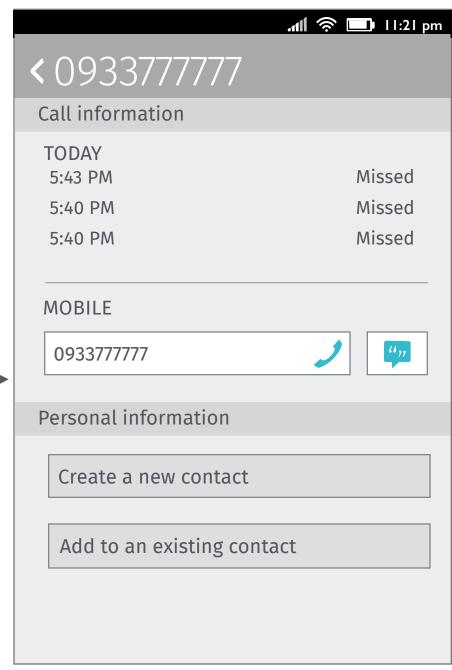
3. [Expanded menu]



The object menu pops up with two options "send message" and "call information" displayed.

Tap "Send Message", the user will be directed to Messaging APP with numbers prepopulated.

3-1. [Call info & Contact details]



The page slides in with displaying the call number on header and the call info.

It also provides call, message, "Create contact" and "Add to contact" buttons.

Tap "Create a new contact", the contact edit page slides in.

Tap "Add to an existing contact", the contact picker pops up.

Long-tap

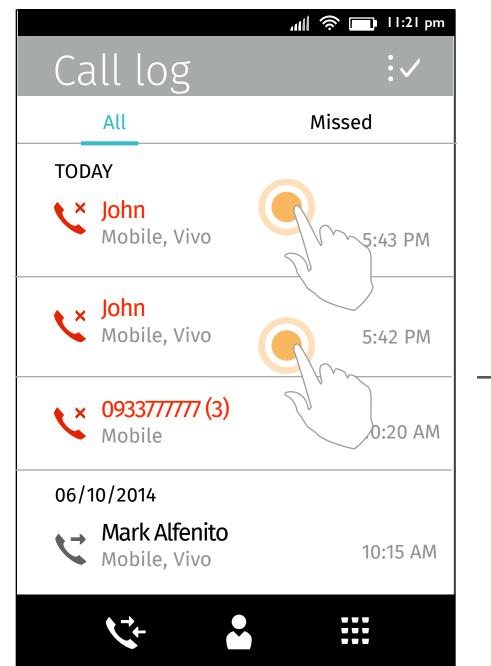
FirefoxOS Last Modified: 2014/7/18

Tap to call and Long-tap for more options

(same contact called from different numbers)

Tap

1. [Call log]




The contact "John" called from two different numbers successively and the calls will be separated into two different call logs.

The user taps the 5:43 call, go Screen $2 \rightarrow 3-1$..

The user taps the 5:42 call, go Screen $2 \rightarrow 3-2$.

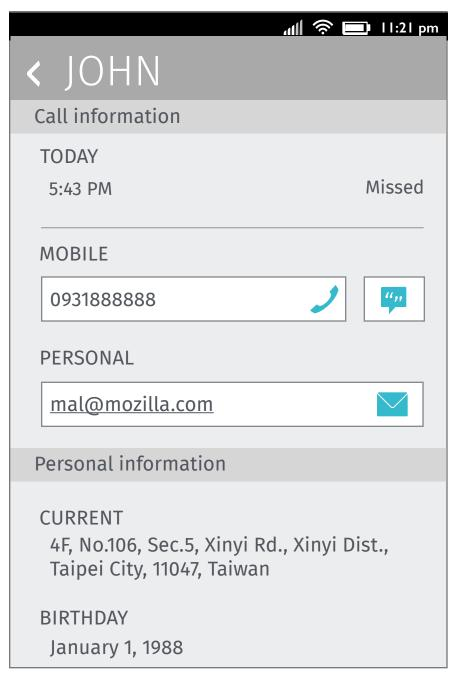
2. [Expanded menu]



The object menu pops up with two options "send message" and "call information" displayed.

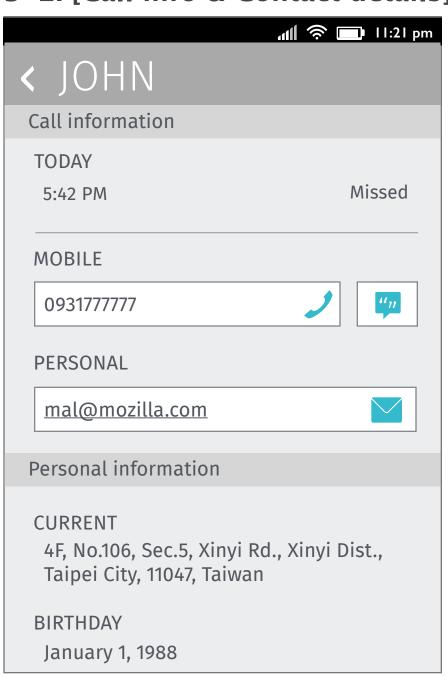
Tap "Send Message", the user will be directed to Messaging APP with numbers prepopulated.

3-1. [Call info & Contact details]



This is the call dialed from 0931888888 at 5:43 from the contact John.

3-2. [Call info & Contact details]



This is the call dialed from 0931777777 at 5:42 from the same contact John.

FirefoxOS Last Modified: 2014/7/18

Tap the Call

Information

Thanks!

from your friends at Mozilla UX!